

■ Vers. 272+274



■ Vers. 272+274



NATUZZI EDITIONS

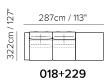
Sublime C138

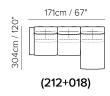
SCHEMATICS

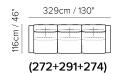




COMPOSITION EXAMPLES











Sublime C138

TECHNICAL INFORMATION

*	COVERING	Mix 🗸	Leather ✓	Soft Cover		
+	LEGS	Wood	Metal 🗸	Plastic	Castors	Upholstered
4	FILLING		Fiber Seat Foam Feather/Fiber Mix Feather	Cushion Fiber Foam Feather/Fibe	Back cushion	Fiber Foam Feather/Fiber Mix Feather
L	COMFORT	Standard Comfort	Firm Comfort			
*	FUNCTION	Bed	Electric motion	Motion	Recliner	Sliding
*	OPTIONS	Nails	Removable	Contrast Stitching		

NOTES

- Adjustable backrest (back and forward) through a power mechanism
- Tight Seat Cushion (the seat cushions of the models are fixed to the frame)
- Tight Back Cushion (the back cushions of the models are fixed to the frame)
- With Leather Side (the sectional pieces come with leather sides)
- Without Feet Assembled (the feet will be in a bag inside the package)
- Plastic Wrap (the model will be wrapped in a plastic bag)
- Feet available in metal finishings 75 (Glazed Nickel) / 78 (Black Chrome)
- Feet height 17,0 cm
- LEATHER-FABRIC MIX COVERING OPTIONS:
- 1° COV. (Leather): Base, external part of the arm and welt
- 2° COV. (Fabric): Seat and back cushions and inner part of the arm



Sublime C138

NOTES